

# HPE Visual Remote Guidance (VRG)

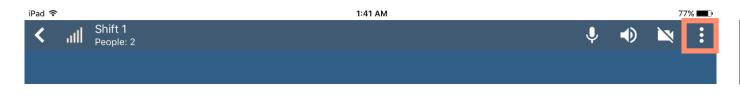
Chat with optional text translation

Quick reference guide



#### Show/hide chat

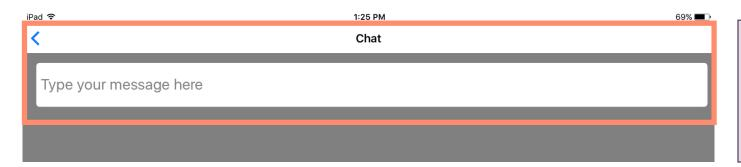




 Tap the three dots at top right corner of room to show the menu



• Tap **Chat** to show/hide Chat



Chat is displayed

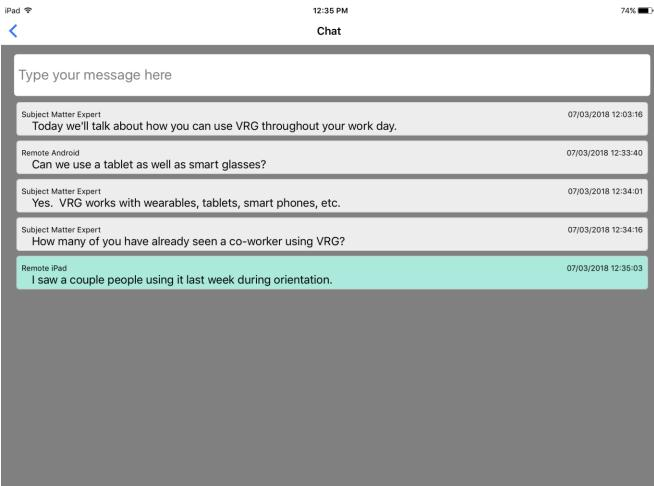


#### **Use chat**



Type your chat message, then tap **Return** or **Done** on your keyboard

Your own chat blocks will have green background



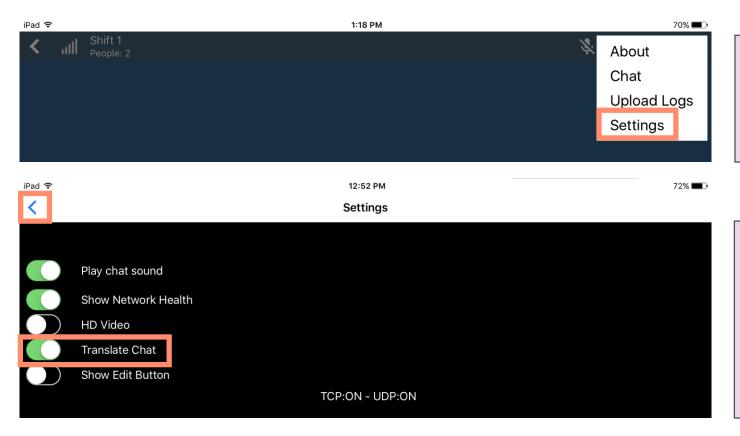
Chat blocks from other attendees will have grey background



# Using text translation on VRG device

## Organization must have SpeechTrans permission





- Tap the three dots at top right corner of room to show the menu
- Tap Settings

- Toggle Translate Chat on
- Return to room



# Using text translation on VRG device

### Chat messages are translated



